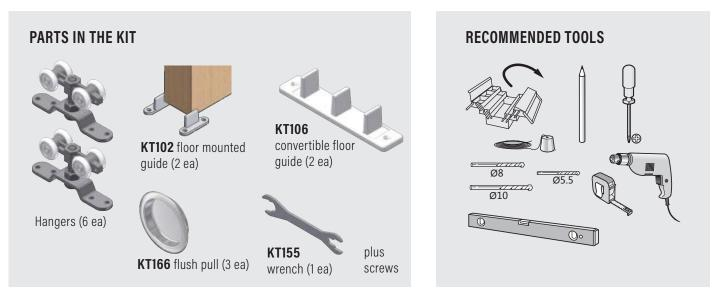


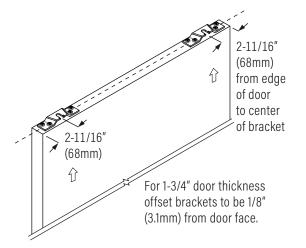
Applies to: KT43KIT, KT52KIT & KT53KIT

KT52KIT: max door weight: 132 lbs (60kg) = 2 hangers **KT53KIT:** max door weight: 220 lbs (100kg) = 2 hangers





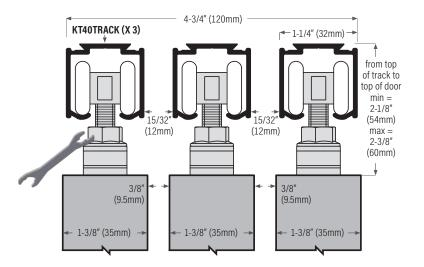
Mount center line of door hanger plates on center line of door as illustrated below. Insert hangers into track before installation of track. Hang doors attaching back door first and then front door.

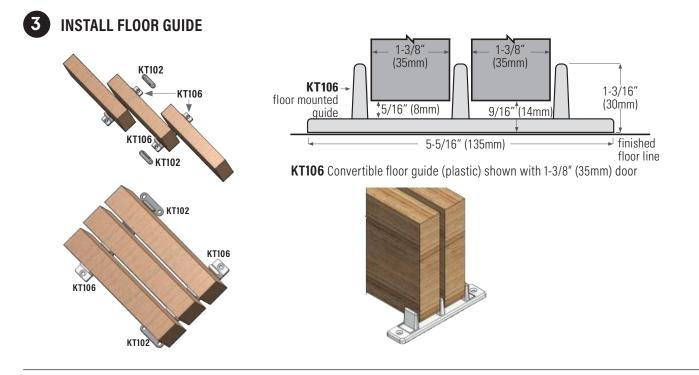




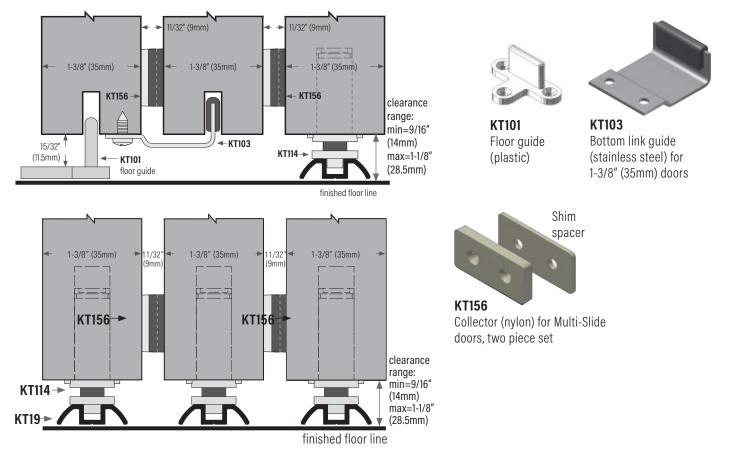
PLUMB DOOR

Turn adjusting bolt to raise or lower door and align door squarely with the jamb.





Bottom Guiding Options For Multi-Sliding Doors



Head Office: Vancouver, Canada | Branch Offices & Manufacturing Centres: Toronto, Canada & Los Angeles, USA Contact: www.DraftSeal.com | info@DraftSeal.com